

F

Е

D

С

B

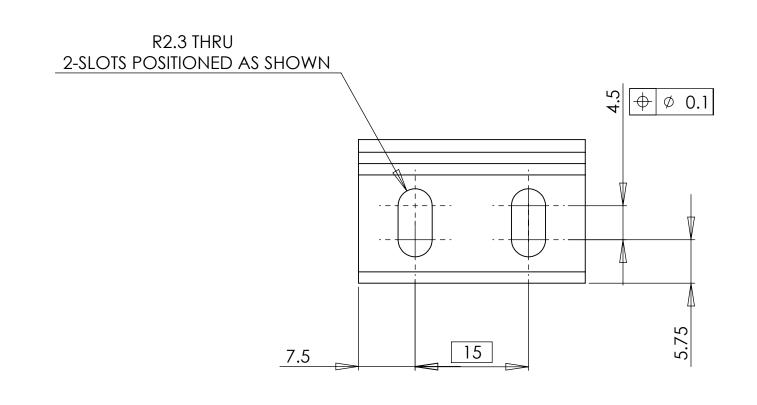
SCRIBE, ENGRAVE, OR MECHANICALLY STAMP (NO INKS OR DYES) DRAWING PART NUMBER AND REVISION ON NOTED SURFACE FOLLOWED ON THE NEXT LINE BY A THREE DIGIT SERIAL NUMBER. SERIAL NUMBERS START AT 001 FOR THE FIRST ARTICLE AND PROCEED CONSECUTIVELY. USE .07" HIGH CHARACTERS. EXAMPLE: DXXXXXX-VY, S/N 001. A VIBRATORY TOOL MAY BE USED.

8

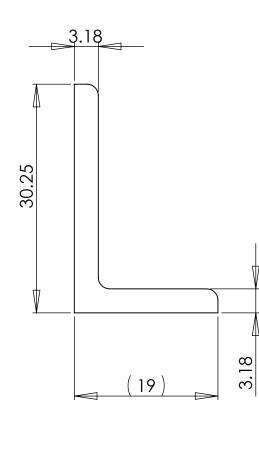
7

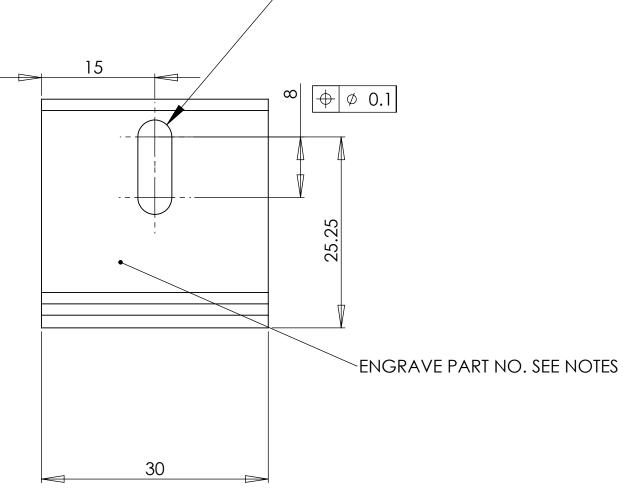
6

6 MACHINE ALL SURFACES.



5

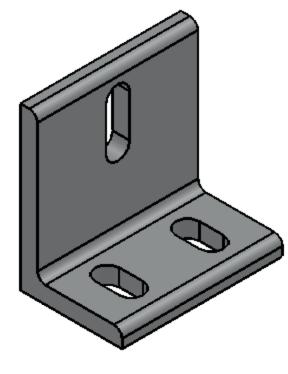




4

		ノルハ					
A	DIMENSIONS ARE IN MILLIMETERS	1. INTERPRET DRAWING 2. REMOVE ALL SHARP	LIGO		CALIFORNIA INSTITUTE C MASSACHUSETTS INSTITU		
	TOLERANCES: .XX ± .1 .XXX ± .01	3. DO NOT SCALE FROM DRAWING. 4. ALL MACHINING FLUIDS MUST BE FULLY SYNTHETIC, FULLY WATER SOLUBLE AND FREE OF SULFUR, SILICONE, AND CHLORINE.			e ADVANCED LIGC		
ANGULAR ± 0.2°	ANGULAR± 0.2°	MATERIAL	61-T6 (SS)	finish ].6 μM	NEXT ASSY		
	8 D0902512_Angle_Section_4, PART PDM REV: X-002, DR	AWING PDM REV:	6		5		4

	3	2	1			
REV.	DATE	DCN #	DRAWING TREE #			



F

Е

D

-

С

ISOMETRIC VIEW

E OF TECHNOLOGY ITUTE OF TECHNOLOGY		Angle Section 4								1	
_	SUB-SYSTEM	DESIGNER	L CUNNINGHAM	28/06/10	SIZE	DWG. NO	<b>)</b> .			REV.	
0	SUS	DRAFTER	L CUNNINGHAM	30/06/10	C		$\square \square 0$	02512	)	v6	
		CHECKER	R.JONES	14/11/11			D07	02012	-	vO	
		APPROVAL			SCAL	<b>E:</b> 2:1	PROJECTION:		SHEET	1 OF 1	
4			3			2			1		