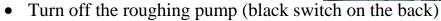
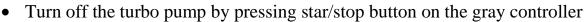
LIDT venting procedure:

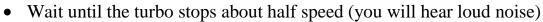
• Turn off the flow bench



- Relies the lock on the chamber door
- Close the valve at the roughing pump









• Open the N tank with pressure set up to no more than 5 lb/inch²



• Open the valve on the gas line



• VERY SLOWLY open the up-to-air valve at the chamber



- Vent the chamber up the atmosphere by monitoring the pressure displayed by the gauges
- Immediately close the N tank, the valve at the gas line and the up-to-air valve at the chamber.

